## Four in ten think COVID-19 has negatively impacted ability to access mental health care: Nova Scotia

#### Provincial Survey | Summary

Conducted by Nanos for Canadian Psychological Association and the Council of Professional Associations of Psychologists, November 2020 Submission 2020-1710A





SOCIÉTÉ CANADIENNE DE PSYCHOLOGIE



Council of Professional Associations of Psychologists



### **SUMMARY**



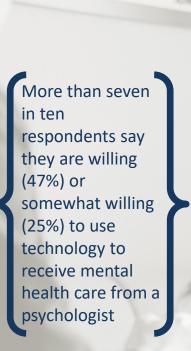
Over three in five respondents think COVID-19 has had a negative (43%) or somewhat negative (22%) impact on accessing mental health care by psychologists Nanos Research was retained by the Canadian Psychological Association and the Council of Professional Associations of Psychologists to conduct a study to gauge the impact of COVID-19 on Nova Scotia residents' ability to access mental health care. This is Nova Scotia provincial report one (1) of two (2). To follow are the key findings for respondents from Nova Scotia for report one of two.

#### Accessing services provided by psychologists

- Respondents more often think COVID-19 has had a negative or somewhat negative impact on their ability to access mental health care provided by psychologists Over three in five respondents think COVID-19 has had a negative (43%) or somewhat negative (22%) impact on their ability to access mental health care provided by psychologists. Under one in ten think COVID-19 has had a positive (one per cent) or somewhat positive (8%) impact on this, and six per cent think it has had no impact. Twenty-one per cent are unsure.
- Over nine in ten report they have not accessed services from a psychologist since the COVID-19
  pandemic Ninety-three per cent report they have not accessed services from a psychologist since the COVID-19 pandemic, while seven per cent report they have done so.
- Just under eight in ten respondents report they have not been assessed or treated by a psychologist in the past five years Seventy-nine per cent of respondents report they have not been assessed or treated by a psychologist in the past five years, while 15 per cent report they have been assessed and received treatment, and six per cent report they were assessed but not treated.
- Close to seven in ten respondents who report they have accessed services from a psychologist during COVID-19 or in the past five years say they were satisfied or somewhat satisfied with the service – A majority of respondents who report they have accessed services from a psychologist during COVID-19 or in the past five years say they were satisfied (42%) or somewhat satisfied (25%) with the services provided, while two in ten say they were somewhat dissatisfied (nine per cent) or dissatisfied (eleven per cent). Ten per cent say they were neither satisfied nor dissatisfied, and three per cent are unsure.
- A majority say they would prefer to receive psychological services face-to-face Seventy-eight per cent of respondents would prefer to receive psychological services face-to-face, followed by virtually (7%), by phone (five per cent), and other (less than one per cent). Ten per cent are unsure.

## **SUMMARY**





#### Accessing services using technology

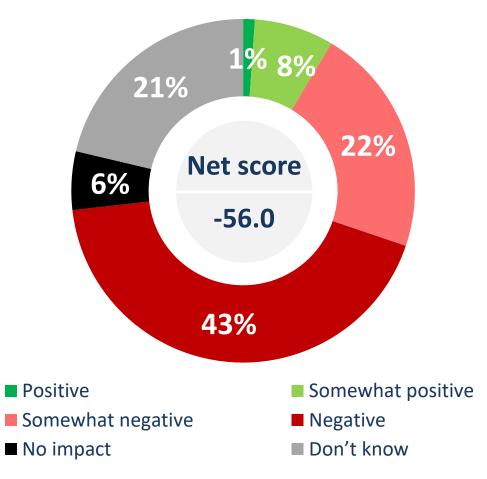
- Over seven in ten say they are willing or somewhat willing to use technology to receive mental health care from a psychologist A majority of respondents say that with social/physical distancing rules in place they are willing (47%) or somewhat willing (25%) to use technology like telemedicine to receive mental health care provided by psychologists, while two in ten say they would be somewhat not willing (11%) or not willing (10%) to do this. Eight per cent are unsure.
- A majority say they have no concerns about using technology to receive mental health care from psychologists – Asked what, if any concerns they have about using technology to receive mental health care provided by psychologists, 76 per cent of respondents say they have no concerns. This was followed by privacy/confidentiality (seven per cent), followed by prefer face-to-face (four per cent), barriers to establishing good communication (three per cent), and impersonal, security/hackers and not as good service (each at two per cent).
- A strong majority of respondents would be willing or somewhat willing to have an in-person assessment by a psychologist if needed before a COVID-19 vaccine is available – Over nine in ten say if they were told they needed an in-person assessment by a psychologist (e.g. for memory loss, stroke, brain injury. ADHD, learning disorder) they would be willing (78%) or somewhat willing (16%) to have the in-person assessment before a COVID-19 vaccine is available. Two per cent say they would be somewhat not willing or not willing (each one per cent) to do this, and four per cent are unsure.

Nanos conducted an online survey of 203 residents of Nova Scotia between September 25<sup>th</sup>, 2020 and October 2<sup>nd</sup>, 2020. This was part of a larger national study of 3,070 Canadians 18 years of age or older, between September 25<sup>th</sup>, 2020 and October 2<sup>nd</sup>, 2020. The results were statistically checked and weighted by age and gender using the latest Census information and the sample is geographically stratified to be representative of the population.

The research was commissioned by the Canadian Psychological Association and Council of Professional Associations of Psychologists and was conducted by Nanos Research.

Impact of COVID-19 on ability of Canadians to access mental health care provided by psychologists





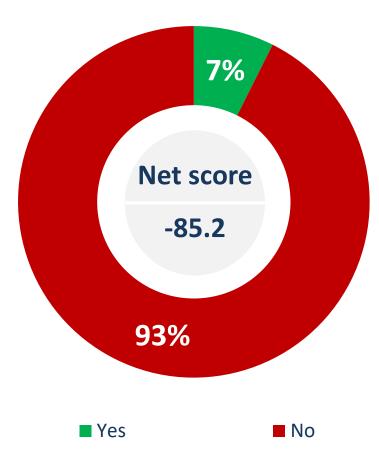
**QUESTION** – In your opinion, has COVID-19 had a positive, somewhat positive, somewhat negative, negative or no impact on the ability of Canadians to access mental health care provided by psychologists?

\*Weighted to the true population proportion. \*Charts may not add up to 100 due to rounding.

Source: Nanos Research, online representative survey, September 25<sup>th</sup> to October 2<sup>nd</sup>, 2020, n=202 residents of Nova Scotia.

# Access to services from a psychologist since the pandemic





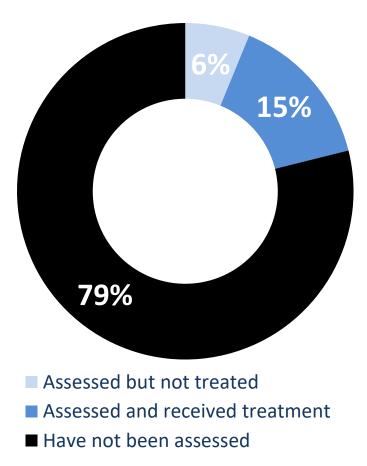
#### **QUESTION** – Have you accessed services from a psychologist since the COVID-19 pandemic?

\*Weighted to the true population proportion. \*Charts may not add up to 100 due to rounding.

Source: Nanos Research, online representative survey, September 25<sup>th</sup> to October 2<sup>nd</sup>, 2020, n=201 residents of Nova Scotia.

## Assessed or treated by a psychologist in the past five years





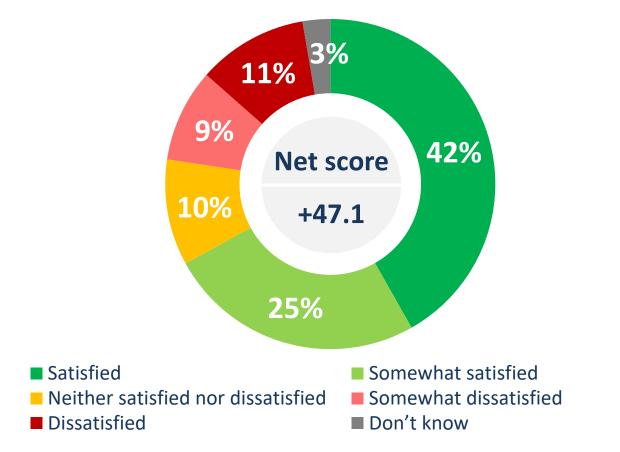
#### QUESTION – Have you been assessed or treated by a psychologist in the past 5 years?

\*Weighted to the true population proportion. \*Charts may not add up to 100 due to rounding.

Source: Nanos Research, online representative survey, September 25<sup>th</sup> to October 2<sup>nd</sup>, 2020, n=201 residents of Nova Scotia.

# Level of satisfactions with service provided by psychologist





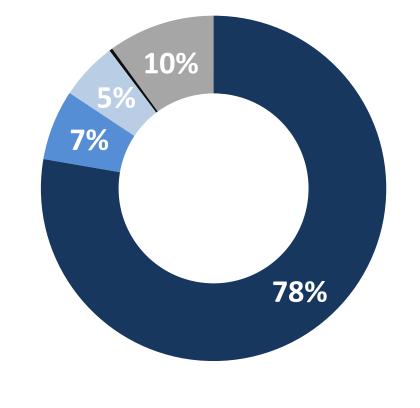
**QUESTION** – [IF ACCESSED SERVICES SINCE PANDEMIC OR IF ASSESSED OR RECEIVED TREATMENT IN PAST 5 YEARS] How would you rate the satisfaction with the service provided by the psychologist?

\*Weighted to the true population proportion. \*Charts may not add up to 100 due to rounding.

Source: Nanos Research, online representative survey, September 25<sup>th</sup> to October 2<sup>nd</sup>, 2020, n=42 residents of Nova Scotia.

## Preference for ways to receive psychological services





■ Face-to-face ■ Virtually ■ By phone ■ Other ■ Don't know

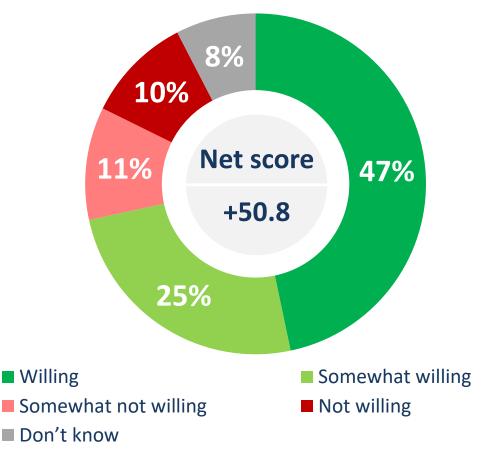
#### QUESTION – How would you prefer to receive psychological services?

\*Weighted to the true population proportion. \*Charts may not add up to 100 due to rounding.

Source: Nanos Research, online representative survey, September 25<sup>th</sup> to October 2<sup>nd</sup>, 2020, n=203 residents of Nova Scotia.

# Willingness to use technology to receive mental health care





\*Weighted to the true population proportion. \*Charts may not add up to 100 due to rounding.

**QUESTION** – With physical/social distancing rules in place, are you willing, somewhat willing, somewhat not willing or not willing to use technology, like telemedicine, to receive mental health care provided by psychologists?

Source: Nanos Research, online representative survey, September 25<sup>th</sup> to October 2<sup>nd</sup>, 2020, n=203 residents of Nova Scotia.

# Concerns using technology to receive mental health care



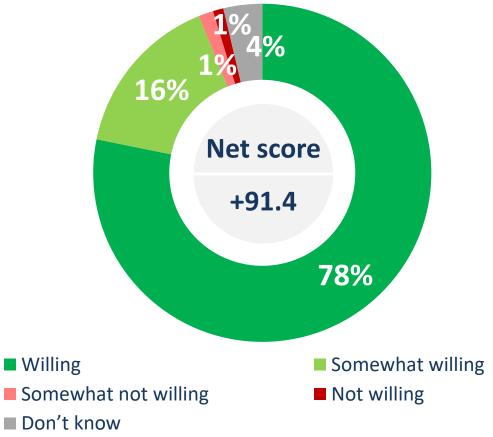
	Nova Scotia (n=203)
Privacy/confidentiality	6.7%
Prefer face-to-face	3.8%
Barriers to establishing good communication	3.4%
Impersonal	2.1%
Security/hackers	2.0%
Not as good of service	1.8%
No concerns	76.3%

**QUESTION** – What, if any, concerns do you have about using technology to receive mental health care provided by psychologists?

Source: Nanos Research, online representative survey, September 25<sup>th</sup> to October 2<sup>nd</sup>, 2020, n=203 residents of Nova Scotia.

## Willingness to have in-person assessment before COVID-19 vaccine is available



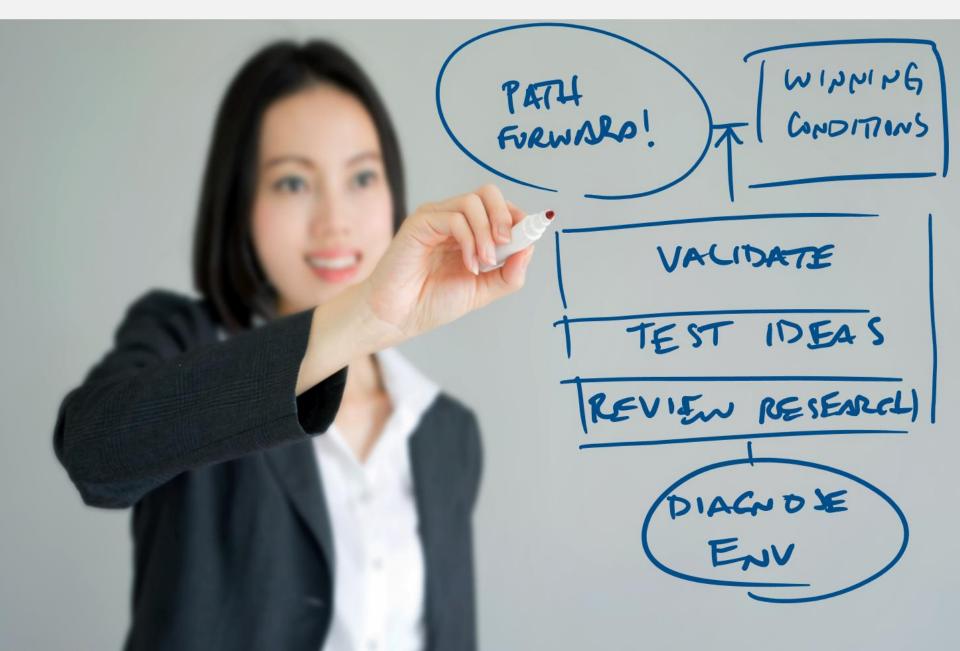


\*Weighted to the true population proportion. \*Charts may not add up to 100 due to rounding.

**QUESTION** – If you were told you needed an in-person assessment by a psychologist (e.g., for memory loss, stroke, brain injury, ADHD, learning disorder), would you be willing, somewhat willing, somewhat not willing or not willing to have the in-person assessment before a COVID-19 vaccine was available?







## **METHODOLOGY**



Nanos conducted an online representative survey of 203 residents of Nova Scotia between September 25<sup>th</sup>, 2020 and October 2<sup>nd</sup>, 2020. This was part of a larger national study of 3,070 Canadians 18 years of age or older, between September 25<sup>th</sup>, 2020 and October 2<sup>nd</sup>, 2020. The results were statistically checked and weighted by age and gender using the latest Census information and the sample is geographically stratified to be representative of the population. The sample is geographically stratified to be representative of the population.

The research was commissioned by the Canadian Psychological Association and the Council of Professional Associations of Psychologists and was conducted by Nanos Research.

This is report one (1) of two (2).

Note: Charts may not add up to 100 due to rounding.

The complete tabulations are appended to the national reports one and two. To view the national reports, please visit <u>www.nanos.co</u>.

### **TECHNICAL NOTE**



Element	Description	Element	Description
Research sponsor	Canadian Psychological Association and the Council of Professional Associations of Psychologists	Weighting of Data	The results were weighted by age and gender using the latest Census information (2016). See tables for full weighting disclosure.
Population and Final Sample Size	203 residents of Nova Scotia as part of a larger national study of 3,070 Canadians drawn from a panel		
Source of Sample	Asking Canadians	Screening ensured potential respondents did not work in the market research industry, in the advertising industry, in the media or a political party prior to administering the survey to ensure the integrity of the data.	market research industry, in the advertising industry, in the
Type of Sample	Representative non-probability		ensure the integrity of the data.
Margin of Error	No margin of error applies to this research.	Excluded Demographics	Individuals younger than 18 years old; individuals without internet access could not participate.
Mode of Survey	Online survey	Stratification	By age and gender using the latest Census information (2016) and the sample is geographically stratified to be representative of the population.
Sampling Method Base	Non-probability.		
Demographics (Captured)	Nova Scotia residents; Men and Women; 18 years or older. Six digit postal code was used to validate geography.	Estimated Response Rate	Not applicable
		Question Order	Question order in the preceding report reflects the order in which they appeared in the original questionnaire.
Demographics (Other)	Age, gender, education, income	Question Content	This is report one (1) of two (2). This report contains questions 35 to 54 and report 2 contains questions 1 to 34 in the questionnaire.
Field Dates	September 25 <sup>th</sup> to October 2 <sup>nd</sup> , 2020.		
Language of Survey	The survey was conducted in both English and French.	Question Wording	The questions in the preceding report are written exactly as they were asked to individuals.
Standards	Nanos Research is a member of the Canadian Research Insights Council (CRIC) and confirms that this research fully complies with all CRIC Standards including the CRIC Public Opinion Research Standards and Disclosure Requirements. https://canadianresearchinsightscouncil.ca/standards/	Research/Data Collection Supplier	Nanos Research
		Contact	Contact Nanos Research for more information or with any concerns or questions. <u>http://www.nanos.co</u> Telephone:(613) 234-4666 ext. 237 Email: info@nanosresearch.com.

## **ABOUT NANOS**





As one of North America's premier market and public opinion research firms, we put strategic intelligence into the hands of decision makers. The majority of our work is for private sector and public facing organizations and ranges from market studies, managing reputation through to leveraging data intelligence. Nanos Research offers a vertically integrated full service quantitative and qualitative research practice to attain the highest standards and the greatest control over the research process. www.nanos.co

### nanos dimap analytika

🔊 NANOS dimap

This international joint venture between <u>dimap</u> and <u>Nanos</u> brings together top research and data experts from North American and Europe to deliver exceptional data intelligence to clients. The team offers data intelligence services ranging from demographic and sentiment microtargeting; consumer sentiment identification and decision conversion; and, data analytics and profiling for consumer persuasion. <u>www.nanosdimap.com</u>

#### NANOS RUTHERFORD McKAY & Co.

NRM is an affiliate of Nanos Research and Rutherford McKay Associates. Our service offerings are based on decades of professional experience and extensive research and include public acceptance and engagement, communications audits, and narrative development. www.nrmpublicaffairs.com